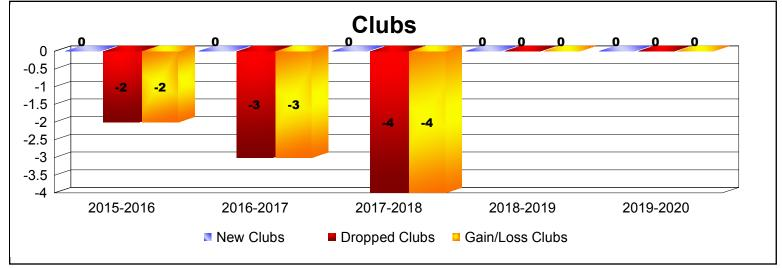
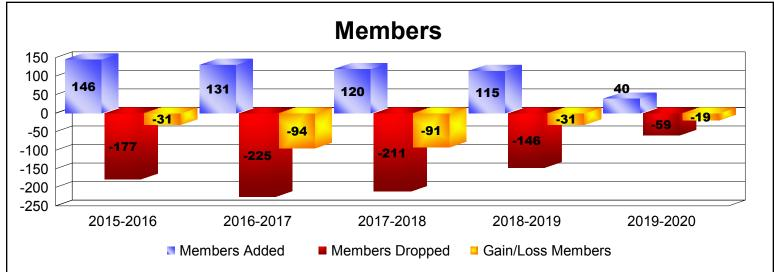
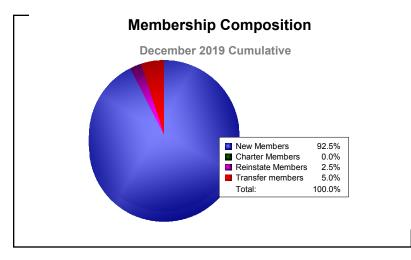
District 1 M

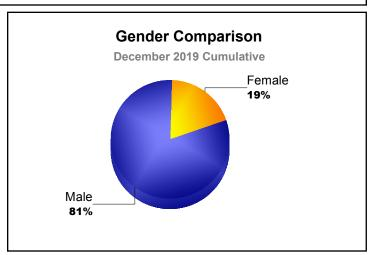
As of December 2019 Cumulative

Year	New Clubs	Dropped Clubs	Gain/ Loss Clubs	New Members	Charter Members	Reinstate Members	Transfer Members	Total Member Added	Total Members Dropped	Gain/ Loss Members
2015-2016	0	-2	-2	139	0	5	2	146	-177	-31
2016-2017	0	-3	-3	110	1	19	1	131	-225	-94
2017-2018	0	-4	-4	96	4	12	8	120	-211	-91
2018-2019	0	0	0	113	0	1	1	115	-146	-31
2019-2020	0	0	0	37	0	1	2	40	-59	-19
Average	0	-2	-2	99	1	8	3	110	-164	-53









MBR0065 Page 1 of 1 1/6/2020 4:34:27AM